2022 Fiscal Year Statistics





The parole population consists of offenders released by the Board to complete the prison sentence under community

supervision.

FY21: 19,828

FY22: 17,744

FY20: 21,069

FY19: 20,179

FY18: 22,047



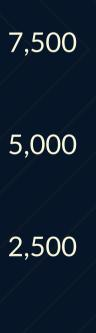


12,500

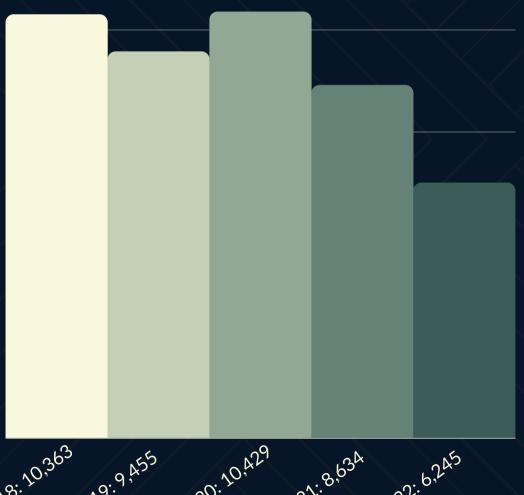
10,000

GEORGIA PAROLE RELEASES

Parole is the release of an offender from prison before completing a sentence, subject to compliance with the Board-ordered conditions.



0





2022 Fiscal Year Statistics

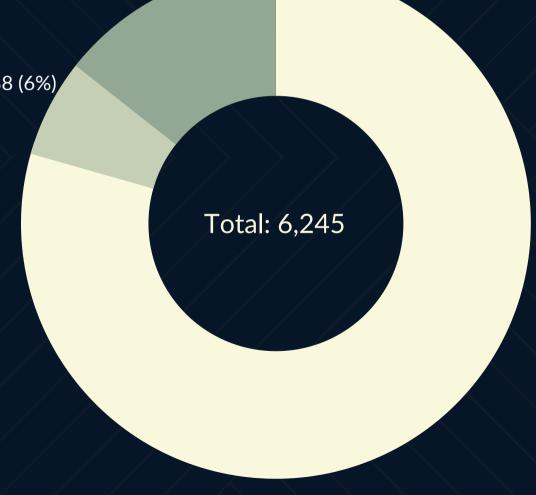


Conditional Transfers: 898 (15%)

Reprieves: 388 (6%)

FY 2022 GEORGIA PAROLE RELEASES

The Georgia Parole Board is authorized to utilize executive clemency to release offenders via parole releases/certificates, reprieves, and conditional transfers.



Parole Certificates: 4,959 (79%)

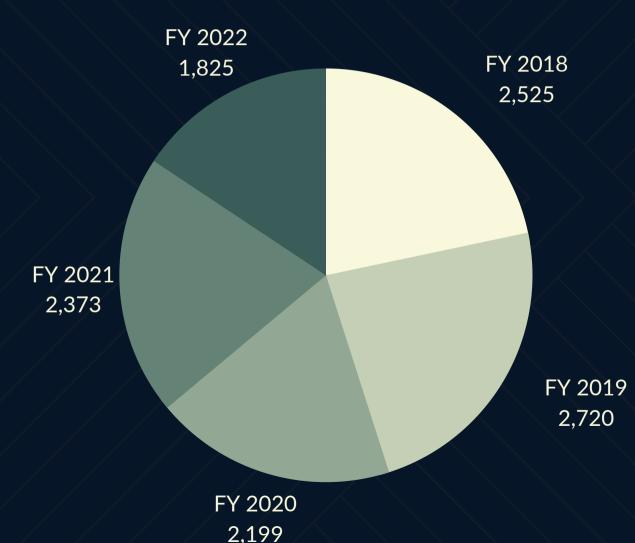


2022 Fiscal Year Statistics



GEORGIA PAROLE REVOCATIONS

A parole revocation returns the offender to prison after the conditions of the parole release have been violated.





2022 Fiscal Year Statistics

75%



GEORGIA SUCCESSFUL PAROLE COMPLETIONS

The percentage of successful completions are those offenders who completed sentences while under community supervision.



0% FY 2018 FY 2019 FY 2020 FY 2021 FY 2022